BOOST ON-DEMAND RIDE SERVICE

WHAT IS BOOST?

Laguna Woods Village has partnered with Lyft rideshare service to offer rides to residents within the transportation system parameter range. Here's how to get started!

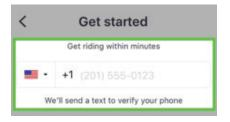
Download the Lyft app onto your smartphone from the App Store or Google Play.




Open the Lyft app on your smartphone.



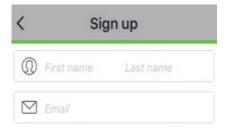
- Click GET STARTED.
- Click ALLOW LYFT TO
 ACCESS YOUR LOCATION
 WHILE USING THE APP.
- Type in your smartphone number. Lyft will text a verification code.



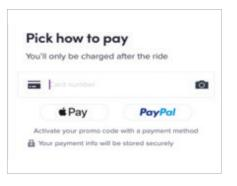
Type in the verification code. **EXAMPLE:**



7 Type in your name and email.



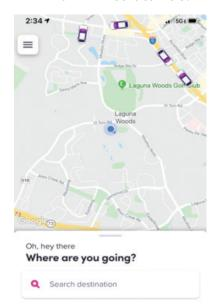
- Read and review Lyft's Terms of Service and click **AGREE**.
- Enter a default method of payment. However, residents will not be charged for trips within the Village parameters (must enter code when scheduling a trip).



Click **OK** to allow Lyft to send you notifications of your ride.

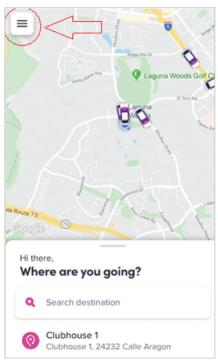


The local map
will appear onscreen. Type in your
destination to book
an immediate ride.

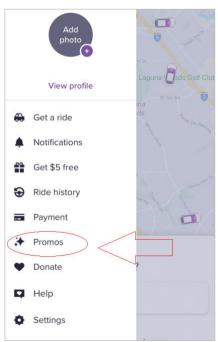


HOW TO SCHEDULE A BOOST RIDE VIA SMARTPHONE

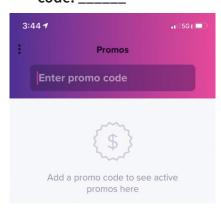
Open the Lyft app. Click the top left menu.



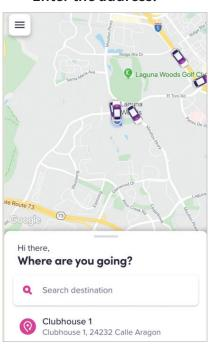
2 Tap PROMOS.



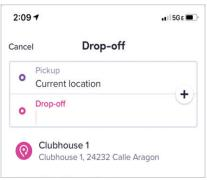
Enter the Laguna Woods
Village resident promo
code: _____



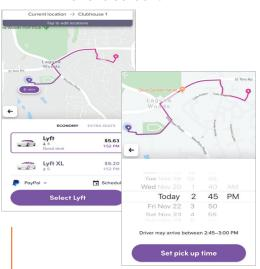
Tap SEARCH DESTINATION. Enter the address.



5 Your current location determines pickup location.



Once your pickup and dropoff locations are routed, select the ride.
Schedule a future ride by tapping the SCHEDULE icon at the bottom right of the screen.



After selecting your Lyft ride, wait for a driver to accept. Your driver's arrival time, name, type of car and license plate number will display.

Contact your driver or cancel a ride by tapping on the icons at the bottom of the screen.

